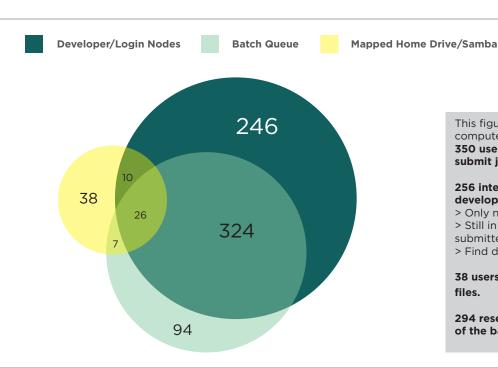
ICER SERVICE REPORT

JUNE 2019

NUMBER OF RESEARCHERS UTILIZING ICER'S SERVICES





NUMBER OF USERS ACCESSING ICER COMPUTE SERVICES

This figure shows a breakdown of users who accessed iCER compute services:

350 users (324+26) accessed the developer nodes to submit jobs to the queue.

256 interactive users (246+10) utilized only iCER

developer nodes to do their work. This includes users who:

- > Only need access to software (ex. Matlab, mathematica) > Still in the software development process and have not
- submitted a job
- > Find development nodes sufficient for their research.

38 users accessed the iCER file systems to only store their files.

294 researchers (246+10+38) used iCER hardware outside of the batch queue.

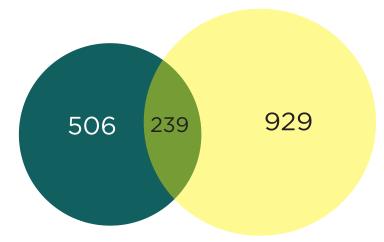
NUMBER OF USERS ACCESSING ICER SUPPORT SERVICES

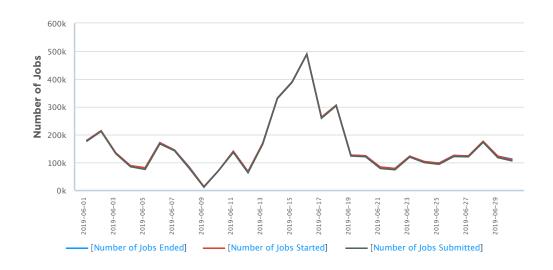
This figure shows a breakdown of users that use iCER support services. These support services include support tickets, iCER workshops and office hours.







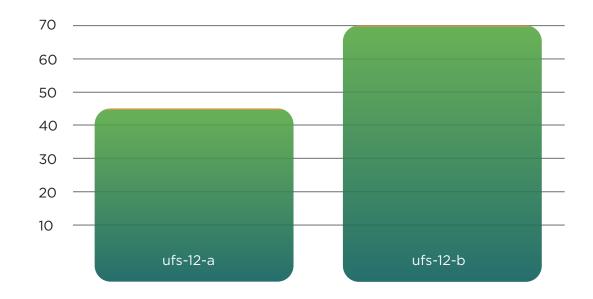




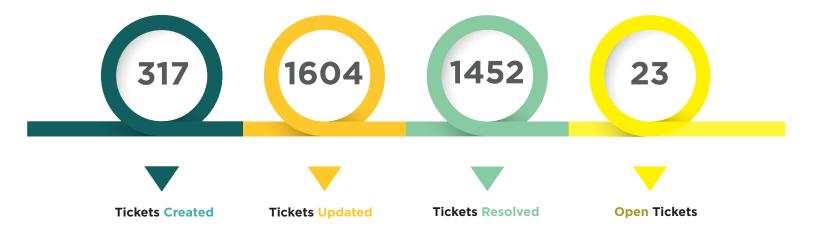
DAILY SCHEDULER ACTIVITY

On a typical day, the scheduler processes approximately 469530 jobs. This includes jobs that are queued, jobs that start and jobs that end. Put in another way, the scheduler manages approximately 326 jobs per minute.

NUMBER OF MAPPED HOME DIRECTORIES PER FILER



TICKET ACTIVITY SUMMARY



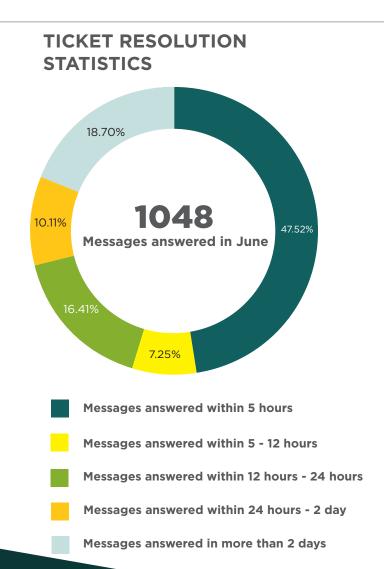
TICKET MESSAGE SUMMARY



Total iCER's Messages

JULY TICKET HIGHLIGHTS





New User Accounts created in June

Report Contributors:

Camille Archer
Pat Bills
Chun-Min Chang
Hannah Miller
Jim Leikert
Xiaoxing (Adele) Han